

Authorised Dealer

Isuzu Malaysia Sdn. Bhd. 200401026438 (664946-H) 501D, Level 5, Tower D, Uptown 5, No. 5, Jalan SS21/39, Damansara Uptown, 47400 Petaling Jaya, Selangor.

Visuals and specifications shown in this brochure may differ from actual model. Isuzu Malaysia Sdn. Bhd. reserves the right to change technical specifications and features without prior notice. All optional accessories are subject to additional charges.









LIVE



E LIMITLESS



After nearly a century of building more than 26 million engines globally, Isuzu has now established a reputation as a strong and reliable pick-up truck manufacturer. Our core philosophy has always been upholding the Isuzu "Truck DNA", which is producing pick-ups engineered for durability, reliability, and fuel efficiency.





#### MITL Ε S V Ε S

100

ISUZU

X-TERRAIN

The New Isuzu D-Max X-Terrain is engineered to go further than ever, with every detail of its design, technology, performance, and safety features carefully designed.

It doesn't end there - The New Isuzu D-Max X-Terrain is constructed with durability in mind, providing owners with more assurance and peace of mind with its 7 YEARS UNLIMITED MILEAGE WARRANTY.

The New Isuzu D-Max X-Terrain not only challenges the boundaries of what a pick-up truck can do, but also allows the driver to live the way they truly want to - without limits.



DSF.my Allianz





CarPlus.



a Wap Car





Once inside The New Isuzu D-Max X-Terrain, endless possibilities await. Equipped with powerful performance, the ability to go on off-road journeys, and smart driving features - each adventure is better than the last.



# **BEST OF ALL WORLDS**

### THE APPEARANCE THAT DEFINES YOU

ISUZU

X-TERRAIN

Ť

With a bold, sharp look, and brilliant functionality - the result is a design that speaks for you.

-













Sile.

Sliding Cargo Tray (Optional Accessory)









# SMART. SHARP. STYLISH.

Not only does it look smart, but it's also street smart. Enjoy practical features that enhance every journey.



3070

X-TERRAIN

9 inch Touch Screen Infotainment System with Apple CarPlay and Android Auto Connectivity Subject to smartphone compatibility

## COMFORT THAT KNOWS NO COMPROMISE

Step into a world of comfort in the new cabin. The New Isuzu D-Max X-Terrain comes with beautiful new dark leather seats and touches of refinement such as Illuminated Scuff Plate, new Ambient Lighting, and many more.






Rear Vents with USB Charging Port





New Black Combination Leather Seats with Anti Vibration Elastic Comfort Foam





Experience state-of-the-art technology made for your convenience. Everything you need in The New Isuzu D-Max X-Terrain is at the palm of your hand.

360° Around View Monitor

## CONVENIENCE COMES EASY

UNBARDA'



Passive Entry & Start System with Remote Engine Start





e-LUMAX with Colour Display MID







Multi-Function Leather Wrapped Steering Wheel with Tilt & Telescopic Adjustment



## THE POWER YOU DESERVE

Designed to take you on any adventure, anywhere, anytime.

The 3.0 litre Blue Power Turbo Diesel engine packing **190PS and 450Nm** of torque is set to fulfil everything your adventurous spirit asks for.





ISUZU



# TAKE CHARGE ANYWHERE

Venture effortlessly into any terrain with state-of-the-art features. The New Isuzu D-Max X-Terrain is engineered to take you on the best adventures of your life.





Switch between 2WD, 4WD-high, and 4WD-low modes in less than a second with Terrain Command. Manoeuvre effortlessly on normal pavements, wet roads, and off-road conditions. **800mm Water Wading Depth** Wading depth of 800mm allows you to navigate water crossings with confidence.



**Rear Differential Lock** The differential lock makes sure you have the traction you need to get out of difficult obstacles when travelling off-road.


Under-Body Protection Go on all sorts of adventures without worries with the essential parts of your New Isuzu D-Max X-Terrain protected by steel under-body guard.







## FIRM FOR ANY ADVENTURE



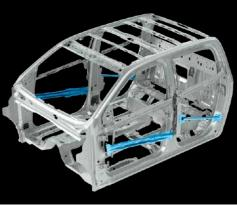



The chassis of The New Isuzu D-Max X-Terrain has been improved in many innovative ways. It is bigger, higher, wider, and has more cross members for stability and safety.

Before being given the all-clear to hit the road, The New Isuzu D-Max X-Terrain underwent a rigorous 4 million-kilometre durability test to ensure quality of the vehicle.











01 Forward Collision Warning (FCW) Alerts the driver when a potential collision is detected in front of the vehicle.

#### 02 Autonomous

Emergency Braking (AEB)

Brakes automatically when a potential collision is detected.

#### 03 Turn Assist

Monitors opposing traffic when the vehicle is about to turn and brakes automatically to avoid accidents.

#### 04 AT Pedal

#### **Misapplication Mitigation**

Detects whether the accelerator has been applied accidentally and automatically suppresses the engine power and alerts the driver if there is a vehicle in front.

### **05 Adaptive Cruise Control** with Stop and Go (ACC)

Adjusts cruising speed based on vehicles in front of you, while also including Stop & Go functionality.

06 Lane Departure Warning (LDW)

The vehicle detects and warns the driver should you drift towards another lane.

#### 07 Automatic High Beam (AHB)

The D-Max dims the high beam automatically at night to avoid dazzling other drivers.

#### 08 Blind Spot Monitor (BSM)

Detects when a vehicle is approaching your blind spot and warns you through your side mirrors.

#### 09 Rear Cross Traffic Alert (RCTA)

Detects when an object approaches the rear of the vehicle and alerts the driver.

#### Manual Speed Limiter (MSL)

Allows a maximum speed to be set so that the driving speed could not exceed the set speed limit.

#### **Multi Collision Brake**

The D-Max's multi-collision brake systems can prevent or mitigate subsequent impact in the event of an accident.





## SAFETY AT ITS FINEST

Isuzu ALLSIGHT is an all-inclusive safety package available in the flagship X-Terrain model; which consists of an Advanced Driver Assist System, Active Safety Systems, and Passive Safety Systems, that employs advanced sensors, a stereo camera, and cutting-edge technology to mitigate road hazards and provide peace of mind while driving.

ISUZU

X-TERRAIN

### SUPREME STANDARDS OF SAFETY



#### 01 7-SRS Airbags

For the ultimate protection, The New Isuzu D-Max X-Terrain comes with 7 SRS airbags to ensure the driver and every passenger are in safe hands.

#### 02 Anti-lock Brake System (ABS)

In emergency situations, the system ensures the vehicle can still be manoeuvred.

#### 03 Electronic Brake-force Distribution (EBD)

Allows the control of braking force between the front and rear wheels depending on vehicle load.

#### 04 Brake Assist (BA)

In emergency situations, the system helps to apply full braking force.

**05 Electronic Stability Control (ESC)** Helps you stay in control of the vehicle. **06 Traction Control System (TCS)** Allows for greater control over the road or terrain.

### 07 Hill Start Assist (HSA)

Prevents vehicle roll-back automatically when starting on steep gradients.

#### 08 Welcome Light

An automatic welcome light at the side steps provides illumination using sensors that detects your approach to the vehicle within 2 metres with the key.

#### 09 Walk Away Door Lock

Allows the vehicle to lock automatically after you walk 3 metres away from it with the key in your hands.

**10 Front & Rear Digital Video Recorder (DVR)** Every journey you go on is recorded for your peace of mind. **Hill Descent Control (HDC)** Automatically controls the brakes and maintains vehicle speed while descending steep slopes.

### Emergency Stop Signal (ESS)


In emergency situations, warning lights are activated to indicate that the vehicle is braking rapidly.


#### Front & Rear Parking Sensor 8 sensors provide instantaneous feedback to detect objects during parking.

Reverse Camera

While you reverse, the system monitors the surrounding area behind the vehicle.

















### X-TERRAIN V-CROSS 3.0L 4X4 AT

1odel		4JJ3-TCX
ype		In-Line 4-Cylinder VGS Turbo Intercooler Diesel DOHC 16V
Displacement (cc) Bore x Stroke (mm)		2,999 95.4 x 104.9
Compression Ratio		93.4 x 104.9 16.3 : 1
Maximum Output (PS / rpm) [ISO NET]		190 / 3,600
		450 / 1,600 - 2,600
Maximum Torque (Nm / rpm) [ISO NET] Fuel System		Direct Injection Electronic Commonrail
TRANSMISSIO	N	· _ · · · · · · · · · · · · · · · · · ·
Гуре		6-Speed Automatic with Sequential Shift
CHASSIS & SU		
CHA3313 & 30	ISPENSION	
Suspension	Front	Independent Double Wishbones, Coil Springs & Stabilizers with Gas Shock Absorbers
•	Rear	Semi-Elliptical Leaf Springs with Gas Shock Absorbers
Brakes	Front	Ventilated Disc
	Rear	Leading & Trailing Drums
Terrain Command 4>	•	Equipped
Rear Differential Loc	ĸ	Equipped
Steering System Min. Turning Radius	(m)	Rack & Pinion Hydraulic Power Steering 6.25
Tyres & Wheels	(11)	
Tyres & Wheels Spare Tyre & Wheel		265/60R18 All-Terrain, 18 inch Dark Grey Alloy 265/60R18, Steel
	WEIGHT & CAPAC	
Overall Length (mm)		5,270
Overall Width (mm)		1,870
Overall Height (mm)		1,810
Wheelbase (mm)		3,125
Deck Length (mm)		1,571
Deck Width (mm)		1,530
Deck Height (mm)		490
Min. Ground Clearar		240
Water Wading Dept	h (mm)	800
Kerb Weight (kg)		2,025
Gross Weight (kg)		2,600
Gross Weight (kg) Geating Capacity Fuel Tank Capacity (I	L)	2,600 5 76
Gross Weight (kg) Seating Capacity Fuel Tank Capacity (I <b>EXTERIOR</b> Headlamps Daytime Running Lig		5
Gross Weight (kg) Seating Capacity Fuel Tank Capacity (I <b>EXTERIOR</b> Headlamps Daytime Running Lig Headlamp Levelling		5 76 Automatic Bi-LED Projector with Follow-Me-Home Light LED Automatic
Gross Weight (kg) Seating Capacity Fuel Tank Capacity (I <b>EXTERIOR</b> Headlamps Daytime Running Lig Headlamp Levelling Fog Lamps		5 76 Automatic Bi-LED Projector with Follow-Me-Home Light LED Automatic Equipped - Front & Rear LED
Gross Weight (kg) Seating Capacity Fuel Tank Capacity (I <b>EXTERIOR</b> Headlamps Daytime Running Lig Headlamp Levelling Fog Lamps Front Grille	ghts (DRL)	5         76         Automatic Bi-LED Projector with Follow-Me-Home Light         LED         Automatic         Equipped - Front & Rear LED         Dark Grey & Black Chrome
Gross Weight (kg) Seating Capacity Fuel Tank Capacity (l EXTERIOR Headlamps Daytime Running Lig Headlamp Levelling Fog Lamps Front Grille Front Bumper Lower	ghts (DRL)	5 76 Automatic Bi-LED Projector with Follow-Me-Home Light LED Automatic Equipped - Front & Rear LED Dark Grey & Black Chrome Equipped
Gross Weight (kg) Seating Capacity Fuel Tank Capacity (I EXTERIOR Headlamps Daytime Running Lig Headlamp Levelling Fog Lamps Front Grille Front Bumper Lower Windscreen & Door	ghts (DRL)	5 76 Automatic Bi-LED Projector with Follow-Me-Home Light LED Automatic Equipped - Front & Rear LED Dark Grey & Black Chrome Equipped With Infra-Red Cut
Gross Weight (kg) Seating Capacity Fuel Tank Capacity (I EXTERIOR Headlamps Daytime Running Lic Headlamp Levelling Fog Lamps Front Grille Front Bumper Lower Windscreen & Door Wipers	ghts (DRL)	5         76         Automatic Bi-LED Projector with Follow-Me-Home Light         LED         Automatic         Equipped - Front & Rear LED         Dark Grey & Black Chrome         Equipped         With Infra-Red Cut         Automatic Aerofoil Wet Wiper with Variable Intermittent
Gross Weight (kg) Seating Capacity Fuel Tank Capacity (I EXTERIOR Headlamps Daytime Running Lig Headlamp Levelling Fog Lamps Front Grille Front Bumper Lower Windscreen & Door Wipers Roof Rails	ghts (DRL)	5         76         Automatic Bi-LED Projector with Follow-Me-Home Light         LED         Automatic         Equipped - Front & Rear LED         Dark Grey & Black Chrome         Equipped         With Infra-Red Cut         Automatic Aerofoil Wet Wiper with Variable Intermittent         Equipped - Dark Grey
Gross Weight (kg) Seating Capacity Fuel Tank Capacity (I EXTERIOR Headlamps Daytime Running Lic Headlamp Levelling Fog Lamps Front Grille Front Bumper Lower Windscreen & Door Wipers Roof Rails Door Outer Mirrors	ghts (DRL) , Glass	5         76         Automatic Bi-LED Projector with Follow-Me-Home Light         LED         Automatic         Equipped - Front & Rear LED         Dark Grey & Black Chrome         Equipped         With Infra-Red Cut         Automatic Aerofoil Wet Wiper with Variable Intermittent         Equipped - Dark Grey         Dark Grey - Power Adjust, Auto Folding with LED Integrated Turn Indicator
Gross Weight (kg) Seating Capacity Fuel Tank Capacity (I EXTERIOR Headlamps Daytime Running Lig Headlamp Levelling Fog Lamps Front Grille Front Bumper Lower Windscreen & Door Wipers Roof Rails Door Outer Mirrors Door & Tailgate Han	ghts (DRL) , Glass	5         76         Automatic Bi-LED Projector with Follow-Me-Home Light         LED         Automatic         Equipped - Front & Rear LED         Dark Grey & Black Chrome         Equipped         With Infra-Red Cut         Automatic Aerofoil Wet Wiper with Variable Intermittent         Equipped - Dark Grey         Dark Grey - Power Adjust, Auto Folding with LED Integrated Turn Indicator         Dark Grey
Gross Weight (kg) Seating Capacity Fuel Tank Capacity (I EXTERIOR Headlamps Daytime Running Lig Headlamp Levelling Fog Lamps Front Grille Front Bumper Lower Windscreen & Door Wipers Roof Rails Door Outer Mirrors Door & Tailgate Han Over Fenders	ghts (DRL) , Glass	5         76         Automatic Bi-LED Projector with Follow-Me-Home Light         LED         Automatic         Equipped - Front & Rear LED         Dark Grey & Black Chrome         Equipped         With Infra-Red Cut         Automatic Aerofoil Wet Wiper with Variable Intermittent         Equipped - Dark Grey         Dark Grey - Power Adjust, Auto Folding with LED Integrated Turn Indicator         Dark Grey         Equipped - Dark Grey         Equipped - Dark Grey
Gross Weight (kg) Seating Capacity Fuel Tank Capacity (I EXTERIOR Headlamps Daytime Running Lig Headlamp Levelling Fog Lamps Front Grille Front Bumper Lower Windscreen & Door Wipers Roof Rails Door Outer Mirrors Door & Tailgate Han Over Fenders Side Steps	ghts (DRL) , Glass	5         76         Automatic Bi-LED Projector with Follow-Me-Home Light         LED         Automatic         Equipped - Front & Rear LED         Dark Grey & Black Chrome         Equipped         With Infra-Red Cut         Automatic Aerofoil Wet Wiper with Variable Intermittent         Equipped - Dark Grey         Dark Grey - Power Adjust, Auto Folding with LED Integrated Turn Indicator         Dark Grey         Equipped - Dark Grey
Gross Weight (kg) Seating Capacity Fuel Tank Capacity (f EXTERIOR Headlamps Daytime Running Lig Headlamp Levelling Fog Lamps Front Grille Front Bumper Lower Windscreen & Door Wipers Roof Rails Door Outer Mirrors Door & Tailgate Han Over Fenders Side Steps Welcome Light	ghts (DRL) , Glass	5         76         Automatic Bi-LED Projector with Follow-Me-Home Light         LED         Automatic         Equipped - Front & Rear LED         Dark Grey & Black Chrome         Equipped         With Infra-Red Cut         Automatic Aerofoil Wet Wiper with Variable Intermittent         Equipped - Dark Grey         Dark Grey - Power Adjust, Auto Folding with LED Integrated Turn Indicator         Dark Grey         Equipped - Dark Grey
Gross Weight (kg) Seating Capacity Fuel Tank Capacity (f EXTERIOR Headlamps Daytime Running Lig Headlamp Levelling Fog Lamps Front Grille Front Bumper Lower Windscreen & Door Wipers Roof Rails Door Outer Mirrors Door & Tailgate Han Over Fenders Side Steps Welcome Light Bed Liner	ghts (DRL) , Glass	5         76         Automatic Bi-LED Projector with Follow-Me-Home Light         LED         Automatic         Equipped - Front & Rear LED         Dark Grey & Black Chrome         Equipped         With Infra-Red Cut         Automatic Aerofoil Wet Wiper with Variable Intermittent         Equipped - Dark Grey         Dark Grey - Power Adjust, Auto Folding with LED Integrated Turn Indicator         Dark Grey         Equipped - Dark Grey         Equipped         Equipped
Gross Weight (kg) Seating Capacity Fuel Tank Capacity (f EXTERIOR Headlamps Daytime Running Lig Headlamp Levelling Fog Lamps Front Grille Front Bumper Lower Windscreen & Door Wipers Roof Rails Door Outer Mirrors Door & Tailgate Han Over Fenders Side Steps Welcome Light Bed Liner Tailgate Assist	ghts (DRL) , Glass	5         76         Automatic Bi-LED Projector with Follow-Me-Home Light         LED         Automatic         Equipped - Front & Rear LED         Dark Grey & Black Chrome         Equipped         With Infra-Red Cut         Automatic Aerofoil Wet Wiper with Variable Intermittent         Equipped - Dark Grey         Dark Grey - Power Adjust, Auto Folding with LED Integrated Turn Indicator         Dark Grey         Equipped - Dark Grey         Equipped         Equipped
Gross Weight (kg) Seating Capacity Fuel Tank Capacity (f EXTERIOR Headlamps Daytime Running Lig Headlamp Levelling Fog Lamps Front Grille Front Bumper Lower Windscreen & Door Wipers Roof Rails Door Outer Mirrors Door & Tailgate Han Over Fenders Side Steps Welcome Light Bed Liner Tailgate Assist Sports Bar	ghts (DRL) , Glass	5         76         Automatic Bi-LED Projector with Follow-Me-Home Light         LED         Automatic         Equipped - Front & Rear LED         Dark Grey & Black Chrome         Equipped         With Infra-Red Cut         Automatic Aerofoil Wet Wiper with Variable Intermittent         Equipped - Dark Grey         Dark Grey - Power Adjust, Auto Folding with LED Integrated Turn Indicator         Dark Grey         Equipped - Dark Grey         Equipped         Dark Grey         Equipped         Dark Grey         Equipped         Dark Grey         Equipped         Dark Grey
Gross Weight (kg) Seating Capacity Fuel Tank Capacity (f EXTERIOR Headlamps Daytime Running Lig Headlamp Levelling Fog Lamps Front Grille Front Bumper Lower Windscreen & Door Wipers Roof Rails Door Outer Mirrors Door & Tailgate Han Over Fenders Side Steps Welcome Light Bed Liner Tailgate Assist Sports Bar Cargo Tray	ghts (DRL)	5         76         Automatic Bi-LED Projector with Follow-Me-Home Light         LED         Automatic         Equipped - Front & Rear LED         Dark Grey & Black Chrome         Equipped         With Infra-Red Cut         Automatic Aerofoil Wet Wiper with Variable Intermittent         Equipped - Dark Grey         Dark Grey - Power Adjust, Auto Folding with LED Integrated Turn Indicator         Dark Grey         Equipped - Dark Grey         Equipped - Dark Grey         Equipped - Dark Grey         Equipped - Dark Grey         Equipped         Equipped
Gross Weight (kg) Seating Capacity Fuel Tank Capacity ( EXTERIOR Headlamps Daytime Running Lig Headlamp Levelling Fog Lamps Front Grille Front Bumper Lower Windscreen & Door Wipers Roof Rails Door Outer Mirrors Door & Tailgate Han Over Fenders Side Steps Welcome Light Bed Liner Tailgate Assist Sports Bar Cargo Tray Rear Combination Lize	ghts (DRL)	5         76         Automatic Bi-LED Projector with Follow-Me-Home Light         LED         Automatic         Equipped - Front & Rear LED         Dark Grey & Black Chrome         Equipped         With Infra-Red Cut         Automatic Aerofoil Wet Wiper with Variable Intermittent         Equipped - Dark Grey         Dark Grey - Power Adjust, Auto Folding with LED Integrated Turn Indicator         Dark Grey         Equipped - Dark Grey         Equipped - Dark Grey         Equipped - Dark Grey         Equipped - Dark Grey         Equipped         Equipped         Equipped         Equipped         <
Gross Weight (kg) Seating Capacity Fuel Tank Capacity (I EXTERIOR Headlamps Daytime Running Lig Headlamp Levelling Fog Lamps Front Grille Front Bumper Lower Windscreen & Door Wipers Roof Rails Door Outer Mirrors Door & Tailgate Han Over Fenders Side Steps Welcome Light Bed Liner Tailgate Assist Sports Bar Cargo Tray Rear Combination La Rear Bumper	ghts (DRL)	5         76         Automatic Bi-LED Projector with Follow-Me-Home Light         LED         Automatic         Equipped - Front & Rear LED         Dark Grey & Black Chrome         Equipped         With Infra-Red Cut         Automatic Aerofoil Wet Wiper with Variable Intermittent         Equipped - Dark Grey         Dark Grey - Power Adjust, Auto Folding with LED Integrated Turn Indicator         Dark Grey         Equipped - Dark Grey         Equipped - Dark Grey         Equipped - Dark Grey         Equipped - Dark Grey         Equipped         Equipped
Gross Weight (kg) Seating Capacity Fuel Tank Capacity ( EXTERIOR Headlamps Daytime Running Lig Headlamp Levelling Fog Lamps Front Grille Front Bumper Lower Windscreen & Door Wipers Roof Rails Door Outer Mirrors Door & Tailgate Han Over Fenders Side Steps Welcome Light Bed Liner Tailgate Assist Sports Bar Cargo Tray Rear Combination Lig Rear Bumper	ghts (DRL)	5         76         Automatic Bi-LED Projector with Follow-Me-Home Light         LED         Automatic         Equipped - Front & Rear LED         Dark Grey & Black Chrome         Equipped         With Infra-Red Cut         Automatic Aerofoil Wet Wiper with Variable Intermittent         Equipped - Dark Grey         Dark Grey Power Adjust, Auto Folding with LED Integrated Turn Indicator         Dark Grey         Equipped - Dark Grey         Equipped         Equipped         Equipped         Equipped         Equipped         Equipped         Equipped         Equipped         Equipped         Dark Grey         Equipped         Equipped         Body Colour
Bross Weight (kg) eating Capacity uel Tank Capacity Uel Tank Capacity (I EXTERIOR Headlamps Daytime Running Lig Headlamp Levelling fog Lamps front Grille front Bumper Lower Vindscreen & Door Vipers Coor Grails Door Outer Mirrors Door Outer Mirrors Door & Tailgate Han Over Fenders ide Steps Velcome Light Hed Liner ailgate Assist ports Bar Cargo Tray Hear Combination La Hear Bumper NTERIOR Meter Panel	yhts (DRL)	5         76         Automatic Bi-LED Projector with Follow-Me-Home Light         LED         Automatic         Equipped - Front & Rear LED         Dark Grey & Black Chrome         Equipped         With Infra-Red Cut         Automatic Aerofoil Wet Wiper with Variable Intermittent         Equipped - Dark Grey         Dark Grey - Power Adjust, Auto Folding with LED Integrated Turn Indicator         Dark Grey         Equipped - Dark Grey         Equipped         Optional         Optional         LED         Body Coloured Integrated Two Step Type
Gross Weight (kg) Seating Capacity Fuel Tank Capacity (I EXTERIOR Headlamps Daytime Running Lig Headlamp Levelling Fog Lamps Front Grille Front Bumper Lower Windscreen & Door Wipers Roof Rails Door Outer Mirrors Door & Tailgate Han Over Fenders Side Steps Welcome Light Bed Liner Tailgate Assist Sports Bar Cargo Tray Rear Combination La Rear Bumper	ghts (DRL) Glass dles amps isplay (MID)	5         76         Automatic Bi-LED Projector with Follow-Me-Home Light         LED         Automatic         Equipped - Front & Rear LED         Dark Grey & Black Chrome         Equipped         With Infra-Red Cut         Automatic Aerofoil Wet Wiper with Variable Intermittent         Equipped - Dark Grey         Dark Grey Power Adjust, Auto Folding with LED Integrated Turn Indicator         Dark Grey         Equipped - Dark Grey         Equipped - Dark Grey         Equipped - Dark Grey         Equipped - Dark Grey         Equipped         Dark Grey Net Grey         Equipped         Dark Grey         Equipped         Equipped         Dark Grey         Equipped         Dark Grey         Equipped         Body Coloured Integrated Two Step Type         Body Coloured Integrated Two Step Type         e-LUMAX with Satin Chrome Ornament & Illumination Control         4.2 inch TFT
Gross Weight (kg) Seating Capacity Fuel Tank Capacity (I EXTERIOR Headlamps Daytime Running Lig Headlamp Levelling Font Grille Front Bumper Lower Windscreen & Door Wipers Roof Rails Door Outer Mirrors Door & Tailgate Han Over Fenders Side Steps Welcome Light Bed Liner Tailgate Assist Sports Bar Cargo Tray Rear Combination Lia Rear Bumper INTERIOR Meter Panel	amps isplay (MID) Type	5         76         Automatic Bi-LED Projector with Follow-Me-Home Light         LED         Automatic         Equipped - Front & Rear LED         Dark Grey & Black Chrome         Equipped         With Infra-Red Cut         Automatic Aerofoil Wet Wiper with Variable Intermittent         Equipped - Dark Grey         Dark Grey - Power Adjust, Auto Folding with LED Integrated Turn Indicator         Dark Grey - Power Adjust, Auto Folding with LED Integrated Turn Indicator         Dark Grey         Equipped - Dark Grey         Equipped - Dark Grey         Equipped - Dark Grey         Equipped         Dark Grey         Beduipped         Equipped         Equipped         Dark Grey         Equipped         Dark Grey         Beduipped         Dark Grey         Equipped         Dark Grey         Beduipped         Beduipped         Body Coloured Integrated Two Step Type         Body Coloured Integrated Two Step Type         A.2 inch TFT LCD Colour Display         4-Spoke Leather Wrapped with Brown Stitch
Gross Weight (kg) Seating Capacity Fuel Tank Capacity (I EXTERIOR Headlamps Daytime Running Lig Headlamp Levelling Fog Lamps Front Grille Front Bumper Lower Windscreen & Door Wipers Roof Rails Door Outer Mirrors Door & Tailgate Han Over Fenders Side Steps Welcome Light Bed Liner Tailgate Assist Sports Bar Cargo Tray Rear Combination Lia Rear Bumper INTERIOR Meter Panel	ghts (DRL) Glass dles amps isplay (MID)	5         76         Automatic Bi-LED Projector with Follow-Me-Home Light         LED         Automatic         Equipped - Front & Rear LED         Dark Grey & Black Chrome         Equipped         With Infra-Red Cut         Automatic Aerofoil Wet Wiper with Variable Intermittent         Equipped - Dark Grey         Dark Grey - Power Adjust, Auto Folding with LED Integrated Turn Indicator         Dark Grey         Equipped - Dark Grey         Equipped         Dark Grey         Body Coloured Integrated Two Step Type         Body Coloured Integrated Two Step Type         e-LUMAX with Satin Chrome Ornament & Illumination Control         4.2 inch TFT LCD Colour Display         4-Spoke Leather Wrapped with Brown Stitch
Gross Weight (kg) Seating Capacity Fuel Tank Capacity ( EXTERIOR Headlamps Daytime Running Lig Headlamp Levelling Fog Lamps Front Grille Front Bumper Lower Windscreen & Door Wipers Roof Rails Door Outer Mirrors Door & Tailgate Han Over Fenders Side Steps Welcome Light Bed Liner Tailgate Assist Sports Bar Cargo Tray Rear Combination Li Rear Bumper INTERIOR Meter Panel Multi Information D	amps isplay (MID) Type	5         76         Automatic Bi-LED Projector with Follow-Me-Home Light         LED         Automatic         Equipped - Front & Rear LED         Dark Grey & Black Chrome         Equipped         With Infra-Red Cut         Automatic Aerofoil Wet Wiper with Variable Intermittent         Equipped - Dark Grey         Dark Grey - Power Adjust, Auto Folding with LED Integrated Turn Indicator         Dark Grey         Equipped - Dark Grey         Equipped - Dark Grey         Equipped - Dark Grey         Equipped         Equipped         Dark Grey Optional         Equipped         Debyte         Body Coloured Integrated Two Step Type         e-LUMAX with Satin Chrome Ornament & Illumination Control         4.2 inch TFT LCD Colour Display         4-Spoke Leather Wrapped with Brown Stitch         Tilt & Telescopic         Audio, Bluetooth Hands-Free, Voice Recognition, MID,
Gross Weight (kg) Seating Capacity Fuel Tank Capacity (I EXTERIOR Headlamps Daytime Running Lig Headlamp Levelling Fog Lamps Front Grille Front Bumper Lower Windscreen & Door Wipers Roof Rails Door Outer Mirrors Door & Tailgate Han Over Fenders Side Steps Welcome Light Bed Liner Tailgate Assist Sports Bar Cargo Tray Rear Combination La Rear Bumper INTERIOR Meter Panel Multi Information D	ghts (DRL) Glass dles amps isplay (MID) Type Adjustment Switches	5         76         Automatic Bi-LED Projector with Follow-Me-Home Light         LED         Automatic         Equipped - Front & Rear LED         Dark Grey & Black Chrome         Equipped         With Infra-Red Cut         Automatic Aerofoil Wet Wiper with Variable Intermittent         Equipped         Dark Grey - Power Adjust, Auto Folding with LED Integrated Turn Indicator         Dark Grey         Equipped - Dark Grey         Equipped - Dark Grey         Equipped         Equipped         Equipped         Dark Grey         Bequipped         Dark Grey         Equipped         Equipped         Dator         Optional         LED         Body Coloured Integrated Two Step Type         E-LUMAX with Satin Chrome Ornament & Illumination Control         4.2 inch TFT LCD Colour Display         4-Spoke Leather Wrapped with Brown Stitch         Tit & Telescopic <t< td=""></t<>
Gross Weight (kg) Seating Capacity Fuel Tank Capacity (I EXTERIOR Headlamps Daytime Running Lig Headlamp Levelling Fog Lamps Front Grille Front Bumper Lower Windscreen & Door Wipers Roof Rails Door Outer Mirrors Door & Tailgate Han Over Fenders Side Steps Welcome Light Bed Liner Tailgate Assist Sports Bar Cargo Tray Rear Combination La Rear Bumper INTERIOR Meter Panel Multi Information D Steering Wheel Lane Changing Mod	ghts (DRL) Glass dles amps isplay (MID) Type Adjustment Switches	5         76         Automatic Bi-LED Projector with Follow-Me-Home Light         LED         Automatic         Equipped - Front & Rear LED         Dark Grey & Black Chrome         Equipped         With Infra-Red Cut         Automatic Aerofoil Wet Wiper with Variable Intermittent         Equipped - Dark Grey         Dark Grey - Power Adjust, Auto Folding with LED Integrated Turn Indicator         Dark Grey         Equipped - Dark Grey         Equipped - Dark Grey         Equipped - Dark Grey         Equipped - Dark Grey         Equipped         Dark Grey Net Grey         Equipped         Dark Grey         Equipped         Equipped         Dark Grey         Equipped         Dark Grey         Equipped         Dark Grey         Equipped         Equipped         Doptional         Optional         LED         Body Coloured Integrated Two Step Type         Body Coloured Integrated Two Step Type         Autor, Bluetooth Hands-Free, Voice Recognition, MID, Manual Speed Limiter & Adaptive Cruise Control         Autio, Bluetooth Hands-Free, Voice Recognition, MID, Manual S
Gross Weight (kg) Seating Capacity Fuel Tank Capacity (I EXTERIOR Headlamps Daytime Running Lig Headlamp Levelling Fog Lamps Front Grille Front Bumper Lower Windscreen & Door Wipers Roof Rails Door Outer Mirrors Door & Tailgate Han Over Fenders Side Steps Welcome Light Bed Liner Tailgate Assist Sports Bar Cargo Tray Rear Combination La Rear Bumper INTERIOR Meter Panel Multi Information D Steering Wheel Lane Changing Mod Cruise Control	ghts (DRL) Glass dles amps isplay (MID) Type Adjustment Switches de	5         76         Automatic Bi-LED Projector with Follow-Me-Home Light         LED         Automatic         Equipped - Front & Rear LED         Dark Grey & Black Chrome         Equipped         With Infra-Red Cut         Automatic Aerofoil Wet Wiper with Variable Intermittent         Equipped - Dark Grey         Dark Grey - Power Adjust, Auto Folding with LED Integrated Turn Indicator         Dark Grey - Power Adjust, Auto Folding with LED Integrated Turn Indicator         Dark Grey - Power Adjust, Auto Folding with LED Integrated Turn Indicator         Dark Grey         Equipped - Dark Grey         Equipped - Dark Grey         Equipped         Dark Grey         Body Coloured Integrated Two Step Type         Body Coloured Integrated Two Step Type         Autd
Gross Weight (kg) Seating Capacity Fuel Tank Capacity (I EXTERIOR Headlamps Daytime Running Lig Headlamp Levelling Fog Lamps Front Grille Front Bumper Lower Windscreen & Door Wipers Roof Rails Door Outer Mirrors Door & Tailgate Han Over Fenders Side Steps Welcome Light Bed Liner Tailgate Assist Sports Bar Cargo Tray Rear Combination La Rear Bumper INTERIOR Meter Panel Multi Information D Steering Wheel Lane Changing Mod Cruise Control Passive Entry & Stat	ghts (DRL) Glass dles dles isplay (MID) Type Adjustment Switches de	5         76         Automatic Bi-LED Projector with Follow-Me-Home Light         LED         Automatic         Equipped - Front & Rear LED         Dark Grey & Black Chrome         Equipped         With Infra-Red Cut         Automatic Aerofoil Wet Wiper with Variable Intermittent         Equipped - Dark Grey         Dark Grey - Power Adjust, Auto Folding with LED Integrated Turn Indicator         Dark Grey         Equipped - Dark Grey         Equipped - Dark Grey         Equipped - Dark Grey         Equipped - Dark Grey         Equipped         Equipped         Doptional         Optional         LED         Body Coloured Integrated Two Step Type         e-LUMAX with Satin Chrome Ornament & Illumination Control         4.2 inch TFT LCD Colour Display <tr< td=""></tr<>
Gross Weight (kg) Seating Capacity Fuel Tank Capacity ( EXTERIOR Headlamps Daytime Running Lig Headlamp Levelling Fog Lamps Front Grille Front Bumper Lower Windscreen & Door Wipers Roof Rails Door Outer Mirrors Door & Tailgate Han Over Fenders Side Steps Welcome Light Bed Liner Tailgate Assist Sports Bar Cargo Tray Rear Combination La Rear Bumper INTERIOR Meter Panel Multi Information D Steering Wheel Lane Changing Mod Cruise Control Passive Entry & Stat Remote Engine Sta	ghts (DRL) Glass dles dles isplay (MID) Type Adjustment Switches de	5         76         Automatic Bi-LED Projector with Follow-Me-Home Light         LED         Automatic         Equipped - Front & Rear LED         Dark Grey & Black Chrome         Equipped         With Infra-Red Cut         Automatic Aerofoil Wet Wiper with Variable Intermittent         Equipped - Dark Grey         Dark Grey - Power Adjust, Auto Folding with LED Integrated Turn Indicator         Dark Grey         Equipped - Dark Grey         Equipped         Body Coloured Integrated Two Step Type         Body Coloured Integrated Two Step Type         Body Coloured Integrated Two Step Type         4-Spoke Leather Wrapped with Brown Stitch         Tilt & Telescopic         Audio, Bluetooth Hands-Free, Voice Recognition, MID,         Manual Speed
Gross Weight (kg) Seating Capacity Fuel Tank Capacity (f EXTERIOR Headlamps Daytime Running Lig Headlamp Levelling Fog Lamps Front Grille Front Bumper Lower Windscreen & Door Wipers Roof Rails Door Outer Mirrors Door & Tailgate Han Over Fenders Side Steps Welcome Light Bed Liner Tailgate Assist Sports Bar Cargo Tray Rear Combination La Rear Bumper INTERIOR Meter Panel Multi Information D Steering Wheel Lane Changing Mod Cruise Control Passive Entry & Stat	ghts (DRL) Glass Glass dles amps isplay (MID) Type Adjustment Switches de rt System (PESS) rt	5         76         Automatic Bi-LED Projector with Follow-Me-Home Light         LED         Automatic         Equipped - Front & Rear LED         Dark Grey & Black Chrome         Equipped         With Infra-Red Cut         Automatic Aerofoil Wet Wiper with Variable Intermittent         Equipped - Dark Grey         Dark Grey - Power Adjust, Auto Folding with LED Integrated Turn Indicator         Dark Grey         Equipped - Dark Grey         Equipped         Dark Grey         Equipped         Equipped         Equipped         Equipped         Dark Grey         Equipped         Equipped         Autor Step Type         Body Coloured Integrated Two Step Type         Autor, Bluetooth Hands-Free, Voice Recognition, MID, Manual Speed Limiter & Adaptive Cruise Control

		Dual for Driver & Front Passenger with Sunglass Holder
Map Lamp Rear View Mirror		Auto Dimming
		9 inch Touch Screen Infotainment with USB, Bluetooth, WiFi, MirrorLink,
Audio System	Туре	Miracast, Apple CarPlay & Android Auto Connectivity
	Speaker	8 (with Roof Speakers)
Climate Control	Туре	Automatic Dual Zone
	Rear Vents	Equipped
	Front	Equipped (1 USB Type-C & 1 USB Type-A)
	Rear	Equipped with Storage (1 USB Type-A)
Digital Video Recorde	er (DVR)	Equipped - Front & Rear
Wireless Charger		Equipped Leather with Satin Chrome Ornament & Brown Stitch
Gear Knob Type		
Interior Trim Colour		Black
Instrument, Center C	onsole & Door Panel Soft Pad	Black with Brown Stitch
	Material	Black Combination Leather
Seats	Driver	8-way Power Adjust with Lumbar Support
	Front Passenger	4-way Manual Adjust
	Rear	60:40 Split, Fold Up/Down Configuration with Center Arm Rest & Cup Holder
Power Door Lock		Equipped with Speed Sensing Auto Door Lock & Auto Unlock if Airbag Activated
Power Windows		Equipped with Auto Up/Down & Jam Protection for Driver
Cabin Lamp		Equipped
12V/120W Power Ou	tlet	Equipped
Assist Handles		Fixed Type at A-Pillar & B-Pillar
Carpet Mat		Equipped
Scuff Plate		Equipped with LED Illumination
Ambient Light		Equipped with Blue LED Light
ADVANCED SA	AFETY (ADAS)	
Forward Collision Wa	arning (FCW)	Equipped
Autonomous Emerge	ency Braking (AEB)	Equipped
Turn Assist		Equipped
AT Pedal Misapplication Mitigation		Equipped
Adaptive Cruise Control (ACC)		Equipped with Stop & Go Function
Manual Speed Limiter (MSL)		Equipped
Automatic High Beam (AHB)		Equipped
Lane Departure Warning (LDW)		Equipped
Blind Spot Monitor (BSM)		Equipped
Rear Cross Traffic Alert (RCTA)		Equipped
Multi Collision Brake		Equipped
ACTIVE SAFET	Ŷ	
Anti-lock Brake Syste	em (ABS)	Equipped
Electronic Brake-ford	e Distribution (EBD)	Equipped
Brake Assist (BA)		Equipped
Electronic Stability C	ontrol (ESC)	Equipped
Traction Control Syst		Equipped
Hill Start Assist (HSA		Equipped
Hill Descent Control		Equipped
Brake Override Syste	<u> </u>	Equipped
Emergency Stop Signal (ESS)		Equipped
Emergency Stop Sia		Equipped - Rear Seats
Emergency Stop Sign ISOFIX with Top Teth		
		Equipped - Rear Doors
ISOFIX with Top Teth	ety Lock	Equipped - Rear Doors
ISOFIX with Top Teth Child Protection Safe	ety Lock	
ISOFIX with Top Teth Child Protection Safe High Mount Stop La	ety Lock	Equipped
ISOFIX with Top Teth Child Protection Safe High Mount Stop Lar Around View Monito Reverse Camera	ety Lock	Equipped Equipped with 3D Image Guide Equipped
ISOFIX with Top Teth Child Protection Safe High Mount Stop Lan Around View Monito	r (AVM)	Equipped Equipped with 3D Image Guide
ISOFIX with Top Teth Child Protection Safe High Mount Stop Lar Around View Monito Reverse Camera	r (AVM)	Equipped Equipped with 3D Image Guide Equipped Equipped - 4 Sensors Type
ISOFIX with Top Teth Child Protection Safe High Mount Stop Lar Around View Monito Reverse Camera Parking Sensor	r (AVM)	Equipped Equipped with 3D Image Guide Equipped Equipped - 4 Sensors Type
ISOFIX with Top Teth Child Protection Safe High Mount Stop Lar Around View Monito Reverse Camera Parking Sensor PASSIVE SAFE	r (AVM)	Equipped Equipped with 3D Image Guide Equipped Equipped - 4 Sensors Type Equipped - 4 Sensors Type
ISOFIX with Top Teth Child Protection Safe High Mount Stop Lar Around View Monito Reverse Camera Parking Sensor PASSIVE SAFE SRS Airbags	r (AVM)  Front Rear  TY  ams	Equipped Equipped with 3D Image Guide Equipped Equipped - 4 Sensors Type Equipped - 4 Sensors Type 7 (Driver, Front Passenger, Side, Curtain & Driver Knee)
ISOFIX with Top Teth Child Protection Safe High Mount Stop Lar Around View Monito Reverse Camera Parking Sensor PASSIVE SAFE SRS Airbags Side Door Impact Be Collapsible Steering	r (AVM)  Front Rear  TY  ams	Equipped Equipped with 3D Image Guide Equipped Equipped - 4 Sensors Type Equipped - 4 Sensors Type 7 (Driver, Front Passenger, Side, Curtain & Driver Knee) All Doors
ISOFIX with Top Teth Child Protection Safe High Mount Stop Lar Around View Monito Reverse Camera Parking Sensor PASSIVE SAFE SRS Airbags Side Door Impact Be Collapsible Steering Whiplash Protection	r (AVM)  Front Rear  TY  ams	Equipped Equipped with 3D Image Guide Equipped Equipped - 4 Sensors Type Equipped - 4 Sensors Type 7 (Driver, Front Passenger, Side, Curtain & Driver Knee) All Doors Equipped
ISOFIX with Top Teth Child Protection Safe High Mount Stop Lar Around View Monito Reverse Camera Parking Sensor PASSIVE SAFE SRS Airbags Side Door Impact Be Collapsible Steering	ety Lock	Equipped Equipped with 3D Image Guide Equipped Equipped - 4 Sensors Type Equipped - 4 Sensors Type 7 (Driver, Front Passenger, Side, Curtain & Driver Knee) All Doors Equipped All Seats

AITLI-IOCK DIAKE SYSTEIII (ADS)					
Electronic Brake-force Distribution (EBD)					
Brake Assist (BA)	Brake Assist (BA)				
Electronic Stability C	Electronic Stability Control (ESC)				
Traction Control Sys	Traction Control System (TCS)				
Hill Start Assist (HSA)					
Hill Descent Control (HDC)					
Brake Override System (BOS)					
Emergency Stop Signal (ESS)					
ISOFIX with Top Tether					
Child Protection Safety Lock					
High Mount Stop Lamp					
Around View Monitor (AVM)					
Reverse Camera					
Parking Consor	Front				
Parking Sensor	Rear				
PASSIVE SAFETY					

PASSIVE	SAFETY

CECUDITY					
Seat Belt Reminder					
Seat Delts	Rear Seat				
Seat Belts	Front Seat				
Whiplash Protection					
Collapsible Steering Column					
Side Door Impact Be	Side Door Impact Beams				
SRS Airbags					

Vehicle Security System

COLOUR VARIANTS

Anti-Theft Alarm System with Key-Coded Immobilizer

Onyx Black

Dolomite White Pearl

BREAKING

The New Isuzu D-Max X-Terrain stands tall as the pick-up truck that challenges all boundaries, made to complement the best version of you as well as everything you can do and become - turning every drive into endless adventures.

\*\*\*\*\*\*\*\*\*\*\*\*\*\*\*

Never again live life as you know it. Live limitless with The New Isuzu D-Max X-Terrain.

